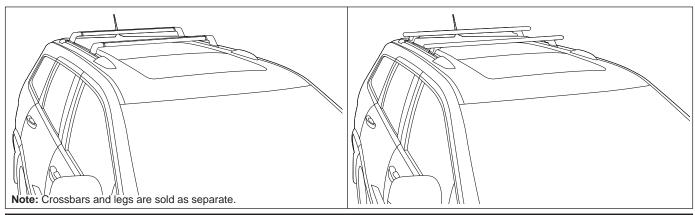


Pad Kit Jeep Grand Cherokee (RCP27-BK)

Important: Please read these instructions prior to installation.

Check contents of kit before commencing fitment and report any discrepancies. Place these instructions in vehicle's glovebox after installation is complete.



Maximum roof load: 68kg/149lbs

 Check Part No./Kit is correct 	Image: 3. ☐ Fit roof rack accessor
---	--

2. Read through instruction before installing 4. Check and recheck all fasteners are secure

Note: Be sure to check Rhino-Rack website to see if you have the latest version of instructions before beginning installation.

Refer to vehicle manufacturers handbook for maximum roof loading. Always use lower of the two figures.

Recommendations:

It is essential that all bolt connections be checked after driving a short distance when you first install your crossbars. Bolt connections should be checked again at regular intervals (probably once a week is enough, depending on road conditions, usage, loads and distances travelled). You should also check the crossbars each time they are refitted. Make sure to fasten your load securely. Please ensure that all loads are evenly distributed and that the centre of gravity is kept as low as possible.

Crossbars must be removed when putting vehicle through an automatic car wash.

Carrying Loads: Use only non-stretch fastening ropes or straps to secure your load.

Caution: The handling characteristics of the vehicle change when you transport a load on the roof. For safety reasons we recommend you exercise extreme care when transporting wind-resistant loads. Special consideration must be taken into account when cornering and braking.

Load Ratings:

Maximum permissible load is 68kg (149lbs) for two crossbars including the weight of the crossbars, 5kg (11lbs). When crossbars are to be used in off-road conditions, please build a safety factor of 1.5 into this load limit for off-road use, two crossbars = **45kg 99lbs**). Although the crossbars are tested and approved to AS1235-2000, off-road conditions can be much more rigorous. However, increasing the number of crossbars does not increase the vehicles maximum permissible roof loading.

Note for Dealers and Fitters:

It is your responsibility to ensure instructions are given to the end user or client.

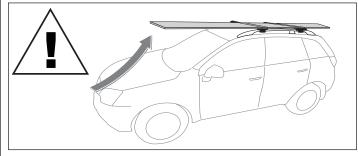
Rhino-Rack 3 Pike Street, Rydalmere, NSW 2116, Australia. (Ph) (02) 9638 4744 (Fax) (02) 9638 4822

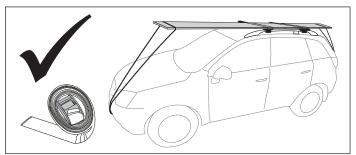
Document No: R1274 Prepared By: Kayle Everett Authorised By: Chris Murty Fit Time: 15min Issue No: 02 Issue Date: 29/01/2018

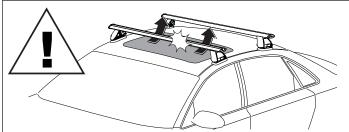
These instructions remain the property of Rhino-Rack Australia Pty. Ltd. and may not be used or changed for any other purpose than intended.

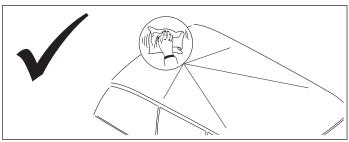


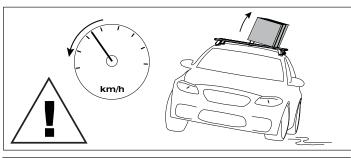
Jeep Grand Cherokee (RCP27-BK)

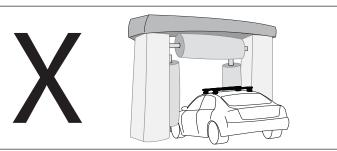








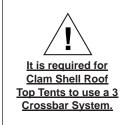


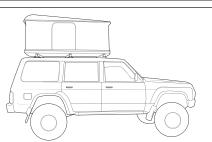




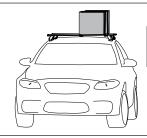
Ensure Ladder is well supported on the ground to help support tent. Take extreme caution when climbing heights above 1.2m/4ft.







When these roof racks are to be used on a vehicle that is driven off sealed roads, the maximum roof rack load rating should be *divided* by 1.5. Do not forget to subtract 5kg from your maximum carrying capacity due to the weight of the crossbars and legs.

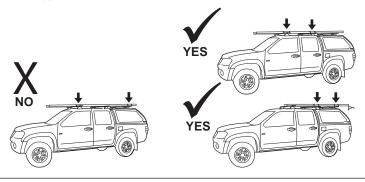



68kg load rating (Urban road) = 45kg load rating (Off road - 68kg / 1.5)



WARNING! Important Load Carrying Instructions

With utility vehicles, the cabin and the canopy move independently. Roofracks and vehicle can be damaged if the item transported is rigidly fixed at points on both the cabin and canopy. Instead, rigidly fix to either the cabin roofracks or the canopy roofracks.



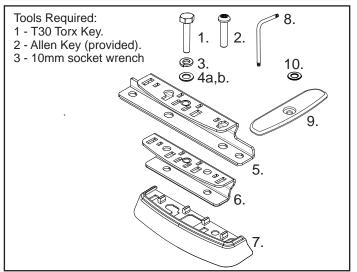




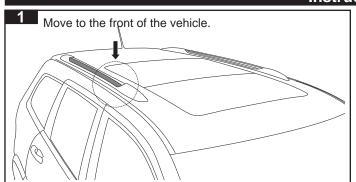
Jeep Grand Cherokee (RCP27-BK)

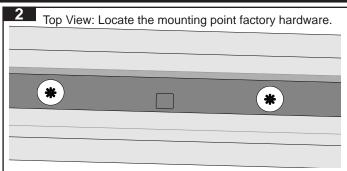
Parts List

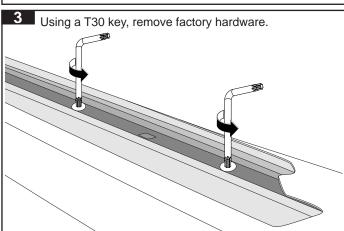
Item	Component Name	Qty	Part No.
1	M6 x 20mm Hex Setscrew	4	B082
2	M6 x 25mm Torx27 Screw	6	B244
3	M6 Spring Washer	10	W004
4a	M6 x 12.5mm Flat Washer	6	W003
4b	M6 x 16mm Flat Washer	4	W031
5	Front Bracket	2	CA1337
6	Rear Bracket	2	CA1338
7	Rubber Skirt	4	M725
8	T27 Torx Key	1	H054
9	Mount Cover Plate	4	M126
10	M6 Washer (used on cover plate)	4	W003
11	Instruction	1	R1274

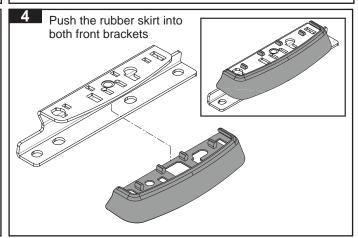


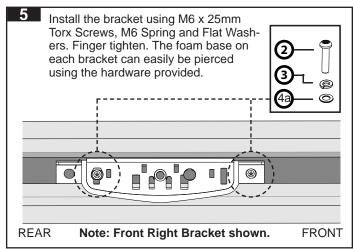
Instructions

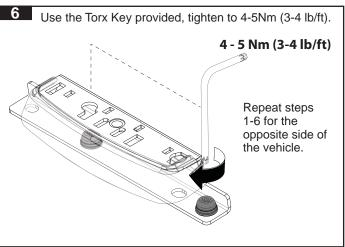














Jeep Grand Cherokee (RCP27-BK)

